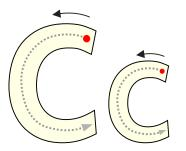
Verbal lesson: How To Write Capital 'C'

(Name)









(Name)



Cora cat (Cora is a girl's name.)










Cody cat





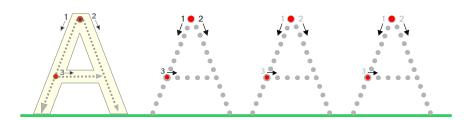


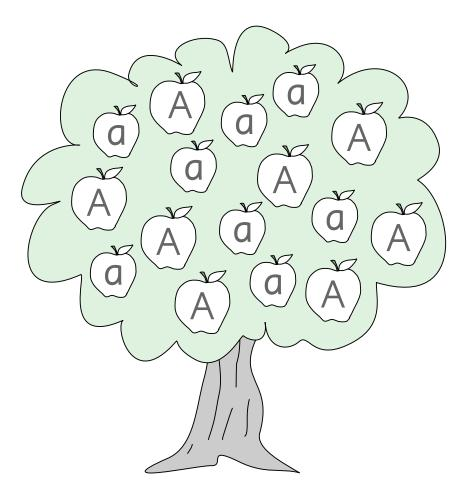
(Cody is a boy's name.)

Lesson 2 Worksheet

Trace the dotted letters. Then color the apples that have a capital <A> in them.

(Name)

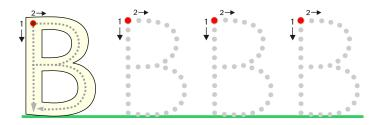





Lesson 3 Worksheet - Part 1

Trace the dotted letters. Then circle the bees that have a capital on them.

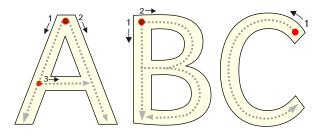
(Name)





(Name)

(Name)











ABC abc







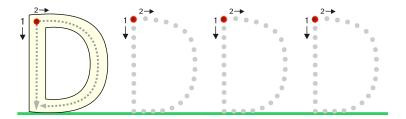


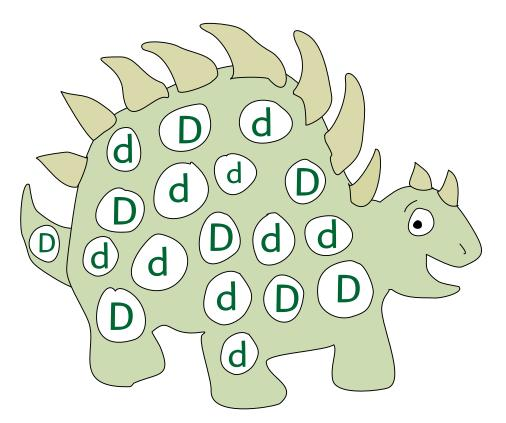


Lesson 4 Worksheet

Trace the dotted letters. Then color the spots that have a capital <D> in them.

(Name)

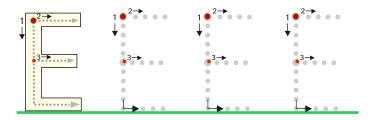





Lesson 5 Worksheet Part 1

Trace the dotted letters. Then color the balls that have a capital <E> in them.

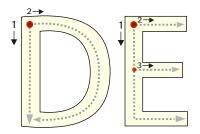
(Name)





(Name)

(Name)











© Dd Dd Dd Dd







Ee Ee Ee Ee





Lesson 6 Worksheet - Part 1

Draw a line between each little letter and its matching capital letter.

(Name)

E A D C

Lesson 6 Worksheet - Part 2

Trace and copy the letters.

(Name)



AAAAA









BBBBBB







Lesson 7 Worksheet Part 1

Circle the little letters that match the capital letters in each box.

(Name)

n

Ab Bb Cc Dd Ee

Lesson 7 Worksheet Part 2

Trace and copy the letters.

(Name)



© CCCCC

















Lesson 8 Worksheet - Part 1

Write the names with the correct capital letter.

(Name)

ABCDE



















Lesson 8 Worksheet - Part 2

Trace and copy the letters.

(Name)



EEEEEEE













